

GigaXtend

Extended Spectrum Couplers and Power Inserters

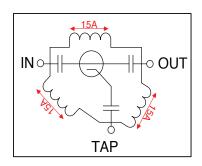


The GigaXtendTM family of Taps and Line Passives injects immediate cost and performance benefits into existing HFC networks, as well as positions cable operators to seamlessly extend the bandwidth capabilities of their HFC networks to 2GHz and beyond.

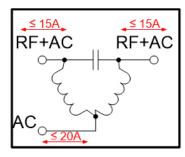
GigaXtend technology is essential to MSOs looking to minimize costs associated with N+0 deployments, eliminate amplifier re-spacing or reduce the need for additional amplifiers during bandwidth upgrades, or simply want to extend the spectrum of the HFC network beyond 2GHz. A further benefit of GigaXtend is future support for RF performance beyond 3GHz through a simple faceplace upgrade. GigaXtend is compatible with any delivery technology, including Frequency Division Duplexed (FDD), Full Duplex DOCSIS (FDX), as well as Extended Spectrum DOCSIS (ESD).

Features

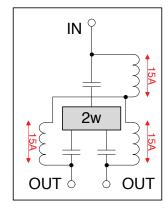
- Industry-leading loss and bandwidth extends reach and power of any outside plant, especially fiber deep Node+0 deployments and may upgrade plant bandwidth without amplifier respacing
- Base supports future faceplate upgrade of >3GHz
- >15A continuous AC power passing on all coupler/splitter ports and 20A on power inserter ports
- 90-degree, screw-less 5/8-24 entry port, increasing reliability and installation speed
- All AC passing circuits have removable fuses for directivity of power
- Environmentally hardened, powder-coated, chip-resistant aluminum housing for extreme outdoor conditions
- Waterproof and RFI gaskets in faceplate. New material with any faceplate upgrade



Couplers (8,12,16 dB)



Power Inserter (20A)



Splitters (2w, 3w, 3w un.)

NOTE:

Simplified schematics. All AC passing coils shown also have removable fuses to configure power directionality to ports

ATX Confidential and Proprietary www.atx.com

Specifications

GigaXtend Line Passives

ATX PART NUMBER MODEL		XSC-2-04 2w Spl		XSC-2-959 Unb. 3w Spl		XSC-2-777 Bal. 3w Spl		XSC-2-08 8dB Coupler		XSC-2-12 12dB Coupler		XSC-2-16 16dB Coupler		XSI-2-20 Power Inserter	
Insertion Loss (1)	5	4	4.2	4.4	4.6	6.1	6.8	2.2	2.6	1.4	1.6	1.4	1.6	0.4	0.7
	10	4	4.2	4.4	4.6	6.1	6.8	2.2	2.6	1.4	1.6	1.4	1.6	0.4	0.7
	200	4.2	4.4	4.5	4.8	6.3	6.9	2.3	2.7	1.5	1.7	1.5	1.7	0.5	0.8
	750	4.7	5.1	4.9	5.3	6.7	7.2	2.7	3.1	1.8	2.1	1.8	2.1	0.6	0.9
	860	4.9	5.2	5.0	5.4	6.8	7.3	2.8	3.2	1.9	2.1	1.9	2.1	0.7	0.9
	1002	5	5.4	5.1	5.5	6.9	7.4	2.9	3.3	1.9	2.2	1.9	2.2	0.7	1.0
	1250	5.2	5.7	5.2	5.8	7.1	7.5	3	3.5	2.1	2.4	2.1	2.4	0.8	1.0
	1825	5.8	6.4	5.6	6.3	7.6	7.9	3.4	3.9	2.4	2.8	2.4	2.8	0.9	1.2
	2050	6.0	6.7	5.8	6.5	7.7	8.0	3.6	4.1	2.5	2.9	2.5	2.9	1.0	1.2
Tap Loss (2)	5	-	-	8	8.5	-	-	9	9.5	12	12.5	16.2	17	-	-
	10	-	-	8	8.5	-	-	9	9.5	12	12.5	16.2	17	-	-
	200	-	-	8.4	8.9	-	-	9	9.6	12	12.5	16.2	17	-	-
	750	-	-	9.4	9.9	-	-	9.2	9.8	12	12.5	16.2	17	-	-
	860	-	-	9.6	10.2	-	-	9.2	9.9	12	12.5	16.2	17	-	-
	1002	-	-	9.8	10.4	-	-	9.2	9.9	12	12.5	16.2	17	-	-
	1250	-	-	10.3	10.9	-	-	9.3	10	12	12.5	16.2	17	-	-
	1825	-	-	11.3	12.0	-	-	9.4	10.3	12	12.5	16.2	17	-	-
	2050	-	-	11.8	12.5	-	-	9.5	10.4	12	12.5	16.2	17	-	-
PARAMETER	FREQUENCY		MIN		MIN		MIN		MIN		MIN		MIN		MIN
Isolation, Tap to Out (4)	5-10	-	18	-	20	-	18	-	20	-	27	-	25	-	-
	10-200	-	26	-	20	-	18	-	21	-	27	-	25	-	-
	200-750	-	26	-	23	-	20	-	21	-	27	-	25	-	-
	750-1250	-	20	-	20	-	18	-	20	-	25	-	25	-	-
	1250-2050	-	20	-	18	-	18	-	20	-	20	-	17	-	-
Return Loss	5-10	-	15	-	15	-	15	-	15	-	15	-	15	-	15
	10-1250		16		16		16		16		16		16		16
	1250-2050	-	15	-	15	-	15	-	15	-	15	-	15	-	15

NOTE

- 1. Defined as In to Out in most cases. For 959, unbalanced 3way splitter, it is In to low loss port
- 2. Defined as In to Tap (coupled port) in most cases. For 959, unbalanced 3w splitter, it is in to high loss ports.
- 3. All losses in dB
- 4. For splitters, this is output-output isolation, for couplers it is output-tap isolation

ATX Confidential and Proprietary www.atx.com 2

Specifications

GigaXtend Line Passives

POWER							
POWER PASSING CONTINUOUS	50-60Hz 60-90VAC	20A Max for Power Inserter AC-IN port, otherwise 15A Max for every 5/8" port					
HUM MODULATION	5-2050 MHz	65dBc @ 10A					
(dBc)	5-2050 MHz	60dBc @ 15A					
ENVIRONMENTAL & PHYSICAL							
SHIELDING EFFECTIVENESS	5-1002 MHz	>90dB					
	1002-2050 MHz	>80dB					
WATERPROOF RATING	15 PSI, IP68						
OPERATION TEMPERATURE	-40°C to +60°C						
HUMIDITY	5-95% non-condensing						
EMISSION	FCC PART 76, SUBPART K						
ENVIRONMENTAL	ASTM G 53 – Weathering						
	ASTM B 117 – salt spray						
	ASTM D 31 – Chip resistance						
DIMENSIONS	148mm L * 127mm W * 69.6 mm H / 5.83" L * 5" W * 2.74" H						
WEIGHT	0.68 Kg / 1.5lbs						
SURGE RESISTANCE	6kV Combination Wave per IEEE C62.41 Category B3 on all ports						

Ordering Information

Part Number	Description
XST-22-*	2 Port Multi-Tap, 5-2050MHz, 15A thru, *=05,08,11,14,17,20,23,26,29 dB
XST-24-*	4 Port Multi-Tap, 5-2050MHz, 15A thru, *=08,11,14,17,20,23,26,29 dB
XST-28-*	8 Port Multi-Tap, 5-2050MHz, 15A thru, *=11,14,17,20,23,26,29 dB
XST-22-*R	2 Port Reversed Multi-Tap, 5-2050MHz, 15A thru, *=05,08,11,14,17,20,23,26,29 dB
XST-24-*R	4 Port Reversed Multi-Tap, 5-2050MHz, 15A thru, *=08,11,14,17,20,23,26,29 dB
XST-28-*R	8 Port Reversed Multi-Tap, 5-2050MHz, 15A thru, *=11,14,17,20,23,26,29 dB
XSI-2-20	Power Inserter, 5-2050MHz, 20A
XSC-2-*	Wideband coupler 5-2050MHz, 15A thru, *=04, 08, 12, 16 dB coupler value
	3 way splitters (balanced,unbalanced) *=777, 959
XSA-CE-2050-*	Accessories, 2.05GHz Cable Equalizers, *=02,04,22 dB
XSA-CE-1218-*	Accessories, 1.2GHz Cable Equalizers, *=02,04,22 dB
XSA-CS-2050-*	Accessories, 2.05GHz Cable Simulators, *=03,06,21 dB
XSA-RA-42-2050-*	Accessories, 42MHz Return Attenuators with 54-2050MHz Passband, *=03,06,21 dB
XSA-RA-85-2050-*	Accessories, 85MHz Return Attenuators with 102-2050MHz Passband, *=03,06,21 dB
XSA-FUSE-15A	Accessories, 15A plug infuse for GigaXtend

Products or features contained herein may be covered by one or more U.S. or foreign patents. Other non-ATX product and company names mentioned in this data sheet are the property of their respective companies.

